MISCELLANEOUS INFORMATION

PERIMETER:– 78'4"
SURFACE AREA: 388.6 SQ FT
VOLUME: 10523 IMP GAL 47880 L

CONCRETE DECK INFO

WIDTH	AREA	NET INCREASES FOR: STEPS	DIVING	SLIDE	ROLLER
2'	169	13	27	24	10
2'6"	215	17	31	20	10
3'	263	20	36	16	10
All Figures Represent "Sq Ft"					

PARTS LIST

CODE	QTY	DESCRIPTION
5–s	1	5' Skimmer
6–i	1	6' Return
66–i	1	6'6" Return
8	1	8' Plain
5	1	5' Plain
3	1	3' Plain
2	2	2' Plain
8R8	2	8' Plain x 8' Rad
3R8	1	3' Plain x 8' Rad
2RC	1	3'2" Plain x 2' Rad Cnr
17R2	6	1'7" Plain x 2' Rad
6R8R	1	6' Plain x 8' Reverse Rad
17R2R	2	1'7" Plain x 2' Reverse Rad
AF	21	A–Frame
S	42	Stake
NB	126	Nuts & Bolts

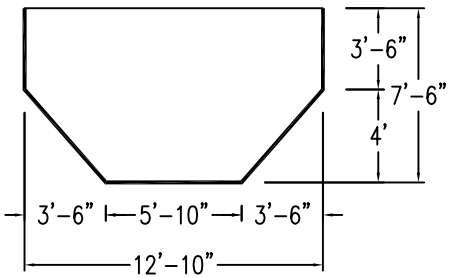

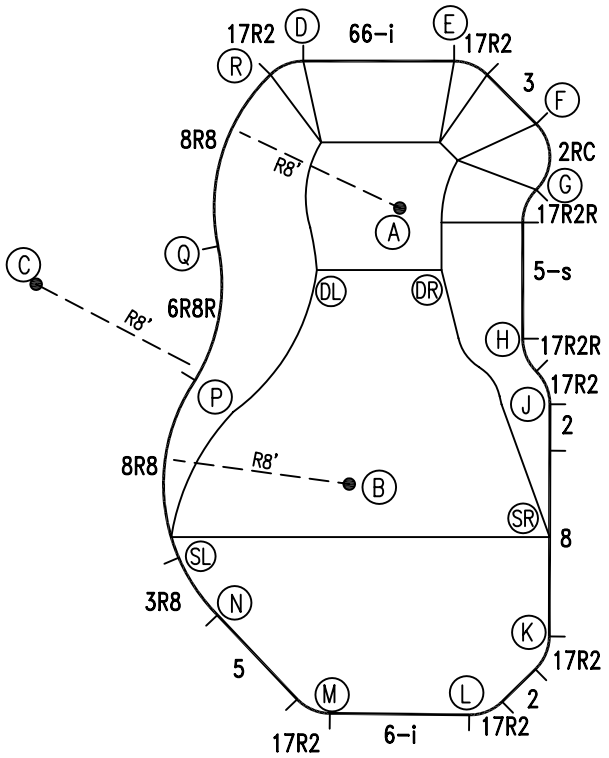

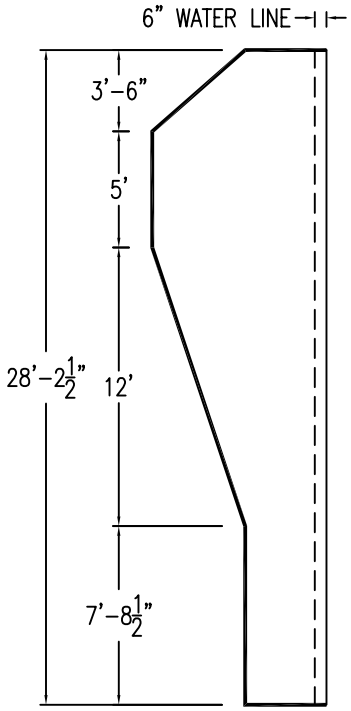

*ALL DIMENSIONS ARE FINISHED

INSTALLATION DATA

From Point "A" to:–		From Point "B" to:–	
B	12'–1"	B	
C	16'–0"	C	16'–0"
D	7'–6 7/8"	D	18'–3 7/8"
E	6'–8 7/8"	E	18'–9 1/4"
F	6'–10 7/8"	F	17'–5 3/4"
G	5'–11 1/8"	G	15'–0 1/4"
H	7'–8 5/8"	H	9'–8 7/8"
J	10'–7 3/4"	J	9'–3 5/8"
K	19'–6 1/2"	K	10'–9 7/8"
L	22'–0 3/8"	L	11'–2 3/8"
M	21'–11 5/8"	M	9'–10 7/8"
N	19'–2 1/2"	N	8'–0"
P	11'–6 1/4"	P	8'–0"
Q	8'–0"	Q	11'–8 1/2"
R	8'–0"	R	17'–11 1/2"
SR	15'–6 7/8"	SR	8'–11 1/8"
SL	17'–3 1/8"	SL	8'–0"
DR	3'–2 5/8"	DR	10'–0 3/8"
DL	4'–5 5/8"	DL	9'–3 7/8"

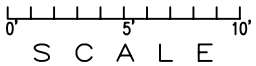

NOTICE

SWIMMING POOLS AND ACCESSORIES (INCLUDING DIVING BOARDS) ARE DANGEROUS WHEN IMPROPERLY USED OR INSTALLED. IT IS THE RESPONSIBILITY OF MUNCIPAL OFFICIALS, BUILDERS AND POOL OWNERS TO ADHERE TO ALL SAFETY RECOMMENDATIONS AND STANDARDS ISSUED BY THE POOL & HOT TUB COUNCIL, LOCAL AUTHORITIES AND EQUIPMENT MANUFACTURERS. PLEASE REFER TO DIVING BOARD MANUFACTURERS FOR CORRECT POSITIONING AND INSTALLATION OF DIVING EQUIPMENT.

HIGHBURY POOLS LTD	BARBADOS – RIGHT 13x16x28	DRAWING REFERENCE # 3–16–28–2	DRAWN BY: BC REV. 07 FEB 2007 SHEET 1 OF 2

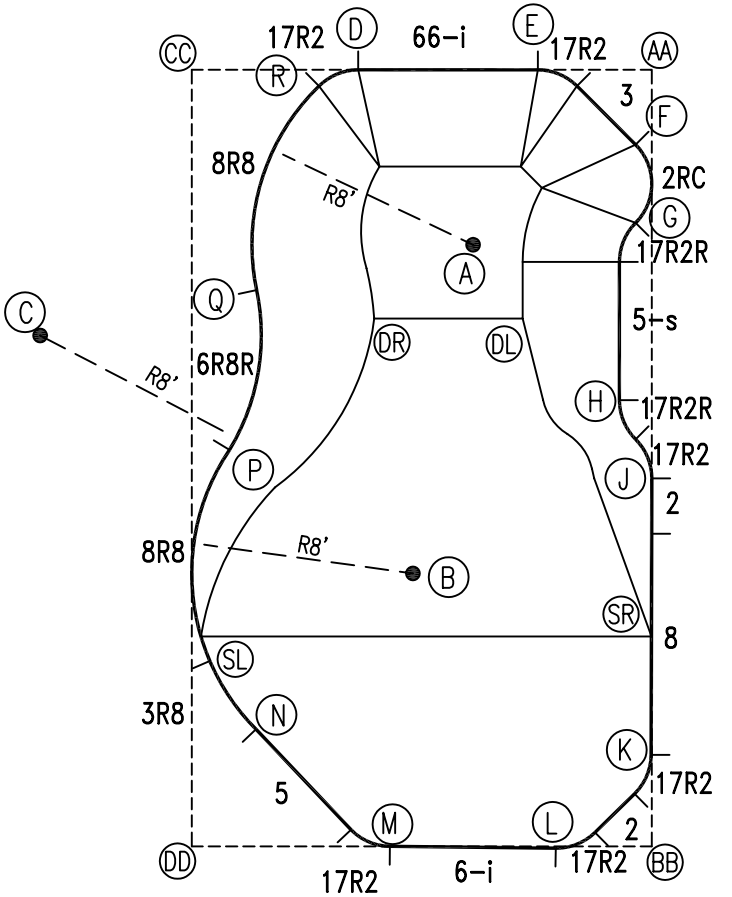

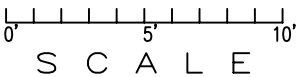

EXTERNAL INSTALLATION DATA

AA TO:		BB TO:		CC TO:		DD TO:	
AA	--	AA	28'-1 1/8"	AA	16'-7 3/4"	AA	32'-7 3/4"
BB	--	BB	--	BB	32'-7 3/4"	BB	16'-7 3/4"
CC	--	CC	--	CC	--	CC	28'-1 1/8"
A	10'-7 1/2"	A	30'-0 3/8"	A	6'-0 1/4"	A	28'-8 3/4"
B	4'-1 1/2"	B	28'-4 5/8"	B	12'-6 1/4"	B	30'-9"
C	2'-9 1/4"	C	25'-4 5/8"	C	16'-3 3/8"	C	30'-0 3/8"
D	5'-6 3/4"	D	22'-6 3/4"	D	16'-11 3/4"	D	27'-8 1/4"
E	12'-0 1/8"	E	16'-2 1/8"	E	19'-6 5/8"	E	22'-4 1/4"
F	14'-9 3/8"	F	13'-3 3/4"	F	22'-3 1/8"	F	21'-3 3/4"
G	24'-9 3/8"	G	3'-3 3/4"	G	29'-10"	G	16'-11 3/8"
H	28'-4 3/8"	H	3'-5 3/4"	H	31'-0 7/8"	H	13'-2"
J	29'-7 3/4"	J	9'-5 3/4"	J	28'-11 7/8"	J	7'-2"
K	27'-9 7/8"	K	14'-11 1/8"	K	23'-11 5/8"	K	4'-9 7/8"
L	20'-6 5/8"	L	20'-11 1/2"	L	13'-9 3/4"	L	14'-4 7/8"
M	16'-4 3/8"	M	24'-8 1/8"	M	8'-3 5/8"	M	20'-3 1/8"
N	12'-0 5/8"	N	30'-0 1/4"	N	4'-7 3/4"	N	27'-10 5/8"
SR	20'-6"	SR	7'-7 1/8"	SR	26'-4 3/4"	SR	18'-3 3/8"
SL	26'-2 3/8"	SL	17'-11 7/8"	SL	20'-6"	SL	7'-7 1/8"
DR	10'-1 5/8"	DR	19'-7 7/8"	DR	14'-11 3/4"	DR	22'-6 3/8"
DL	13'-5 3/4"	DL	21'-6 3/4"	DL	11'-1 7/8"	DL	20'-2 3/8"

NOTICE

SWIMMING POOLS AND ACCESSORIES (INCLUDING DIVING BOARDS) ARE DANGEROUS WHEN IMPROPERLY USED OR INSTALLED. IT IS THE RESPONSIBILITY OF MUNCIPAL OFFICIALS, BUILDERS AND POOL OWNERS TO ADHERE TO ALL SAFETY RECOMMENDATIONS AND STANDARDS ISSUED BY THE POOL & HOT TUB COUNCIL, LOCAL AUTHORITIES AND EQUIPMENT MANUFACTURERS. PLEASE REFER TO DIVING BOARD MANUFACTURERS FOR CORRECT POSITIONING AND INSTALLATION OF DIVING EQUIPMENT.

HIGHBURY POOLS LTD	BARBADOS - RIGHT 13x16x28	DRAWING REFERENCE # 3-16-28-2	DRAWN BY: BC
			REV. 07 FEB 2007
			SHEET 2 OF 2